





# Public Opinion Poll Armenia

March 2017





### **INFORMATION ABOUT THE SURVEY**



Public Opinion Poll was conducted by Armenian Sociological Association in cooperation with Baltic Surveys/ Gallup



National representative sample of 1005 adults, 18+ years interviewed. Survey sample is representative of Armenian population by age, gender, and size of settlement.



Face to Face interview



March, 18-27, 2017

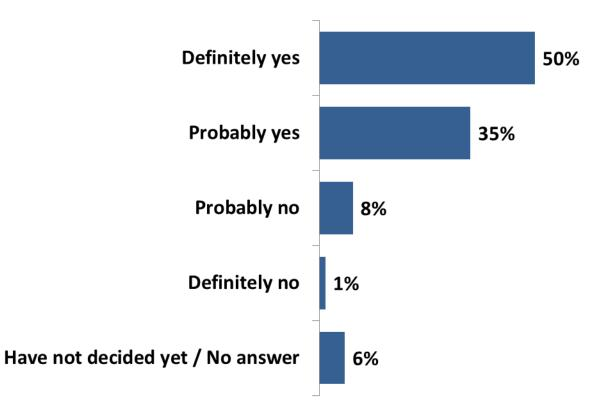


Margin error +- 3,2 (at 95% confidence level)





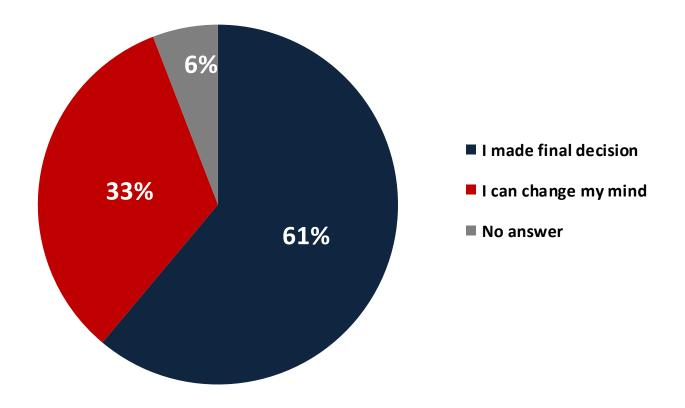
### DO YOU PLAN ON VOTING IN THE PARLIAMENTARY ELECTIONS ON APRIL 2?







### IS YOUR DECISION TO VOTE /OR NOT VOTE/ FINAL OR YOU MIGHT CHANGE YOUR MIND ?







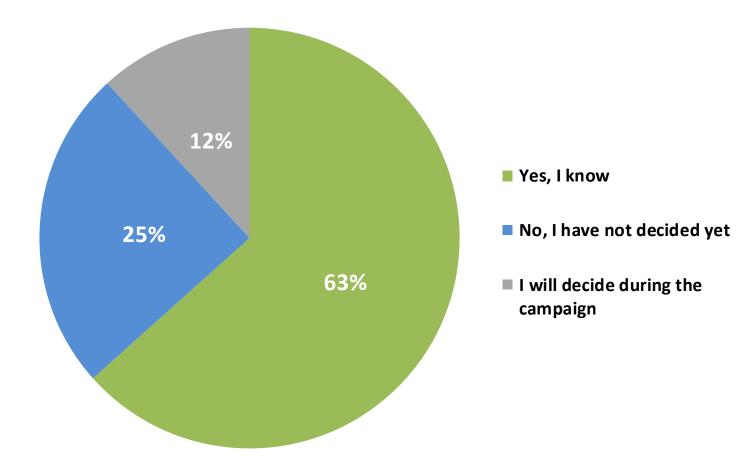
### IS YOUR DECISION TO VOTE /OR NOT VOTE/ FINAL OR YOU MIGHT CHANGE YOUR MIND ?

■ I made final decision I can change my mind No answer **ALL RESPONDENTS** 61% 33% 3% 62% Yerevan 35% Shirak 46% 28% 27% Lori 83% 15% 1% Tavush 66% 34% Aragatsotn 60% 40% Kotayk 60% 32% 8% Gexarkunik 1% 58% 41% Armavir 65% 28% 7% 10% Ararat 59% 30% Vayoc Dzor 76% 24% **2**% Syunik 69% 29%

BALTIJOS TYRIMAI The Gallup Organization



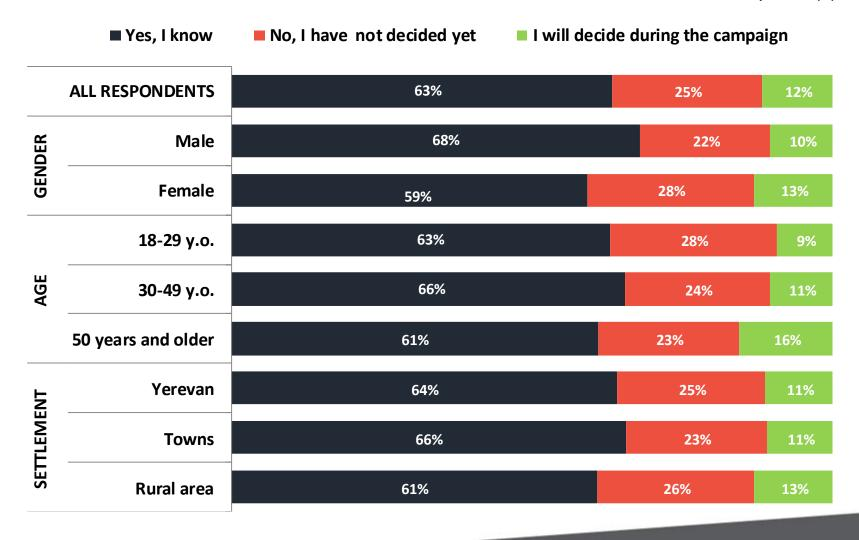
IF YOU WILL VOTE, HAVE YOU ALREADY DECIDED FOR WHICH POLITICAL PARTY YOU WILL VOTE?







### IF YOU WILL VOTE, DO YOU ALREADY DECIDED FOR WHAT POLITICAL PARTY YOU WILL VOTE?

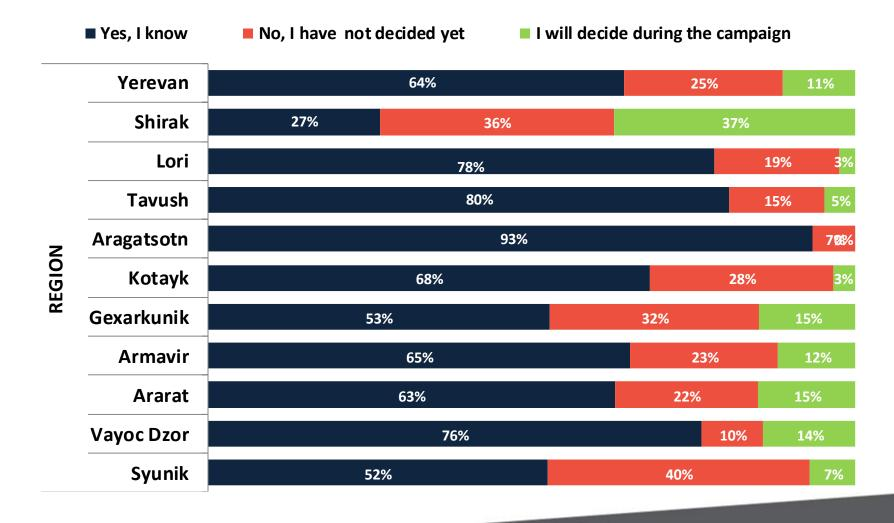


7




### IF YOU WILL VOTE, DO YOU ALREADY DECIDED FOR WHAT POLITICAL PARTY YOU WILL VOTE?

All respondents (%)



8

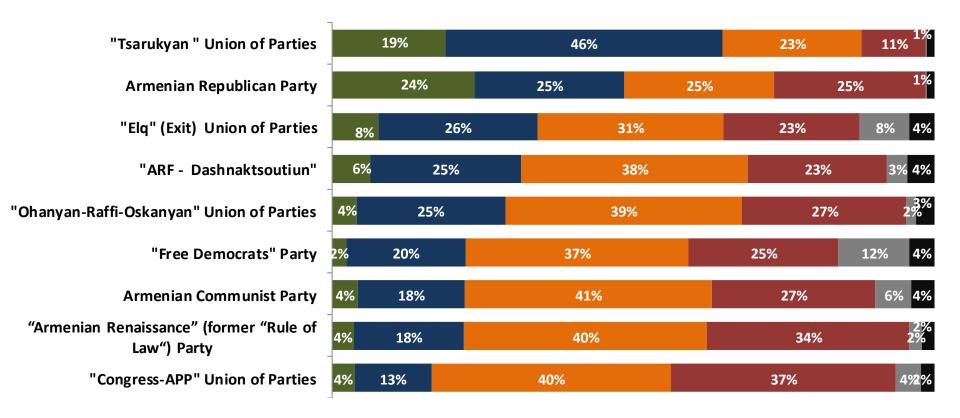


# ASA

### PLEASE TELL ABOUT EACH OF THE FOLLOWING POLITICAL PARTIES IN ARMENIA, IS YOUR OPINION ABOUT EACH OF THEM VERY FAVORABLE, SOMEWHAT FAVORABLE, SOMEWHAT UNFAVORABLE OR VERY UNFAVORABLE?

All respondents (%)

■ Very favorable ■ Somewhat favorable ■ Somewhat unfavorable ■ Very unfavorable ■ Have not heard ■ DK/NA



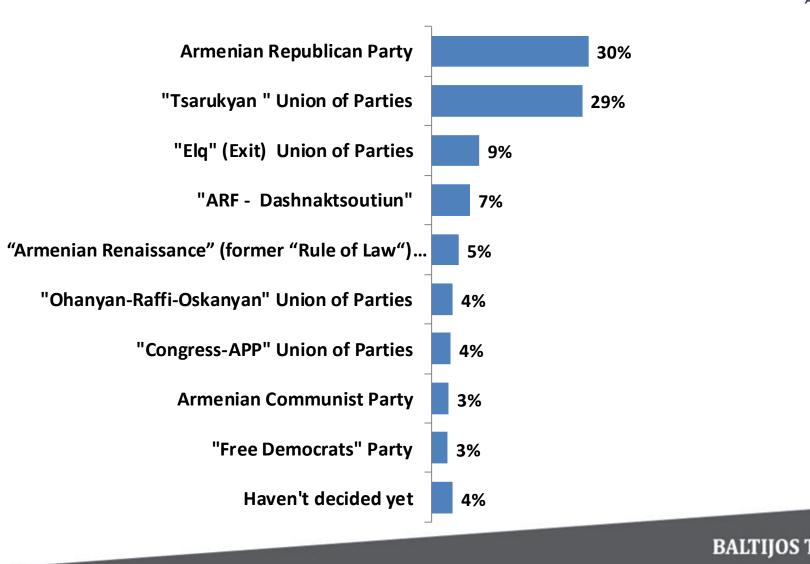






All respondents (%)

The Gallup Organization

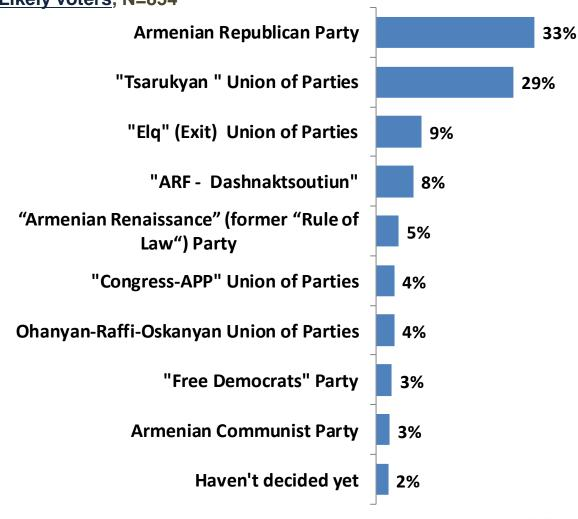


10





# PLEASE LOOK AT THE LIST OF POLITICAL PARTIES OF ARMENIA AND TELL ME, WHICH OF THEM WOULD YOU VOTE FOR DURING THE PARLIAMENTARY ELECTIONS? Likely voters, N=854

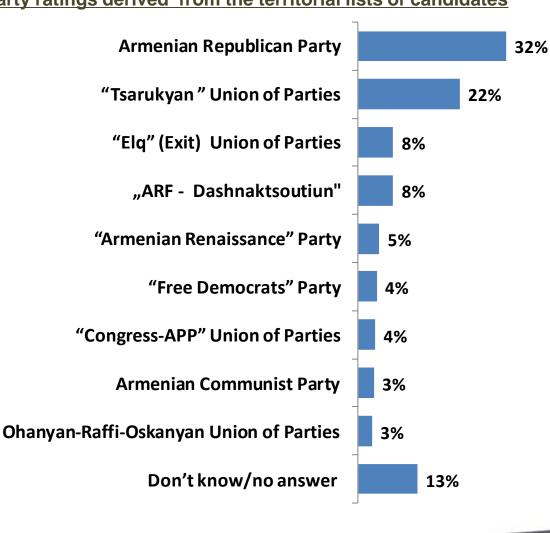








### IF THE PARLIAMENTARY ELECTIONS WILL BE HELD IN NEXT SUNDAY FOR WHAT CANDIDATE FROM YOUR PRESINCT REGION YOU WILL VOTE? Party ratings derived from the territorial lists of candidates









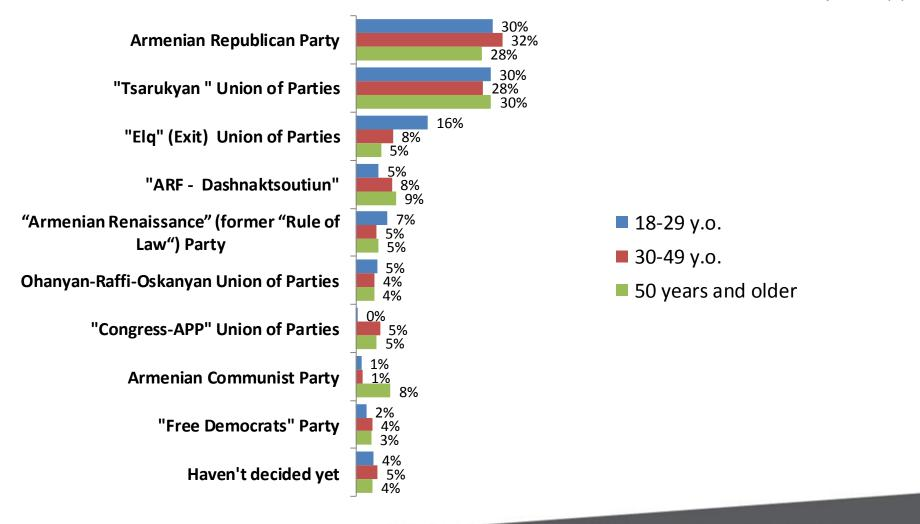


## PLEASE LOOK AT THE LIST OF POLITICAL PARTIES OF ARMENIA AND TELL ME, WHICH OF THEM WOULD YOU VOTE FOR DURING THE PARLIAMENTARY ELECTIONS?

All respondents (%)

BALTIJOS T

The Gallup Organization





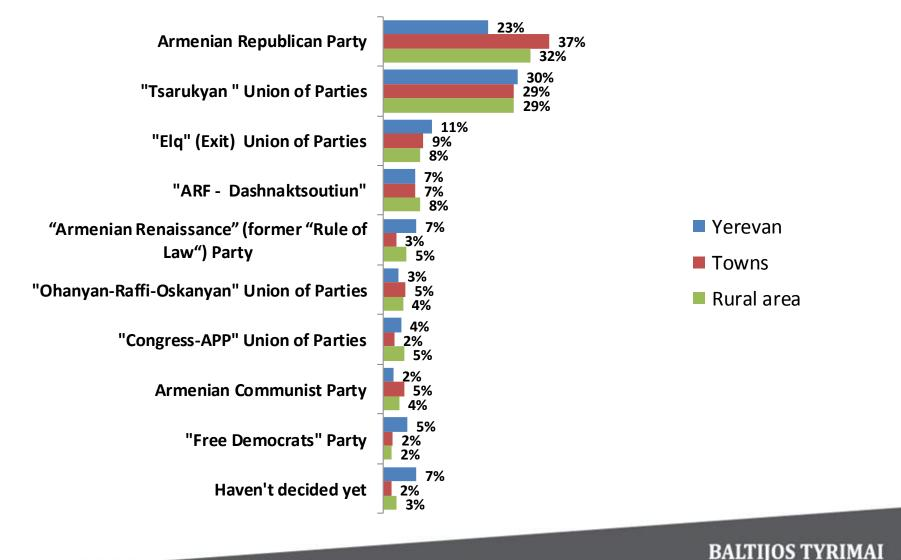





## PLEASE LOOK AT THE LIST OF POLITICAL PARTIES OF ARMENIA AND TELL ME, WHICH OF THEM WOULD YOU VOTE FOR DURING THE PARLIAMENTARY ELECTIONS?

All respondents (%)

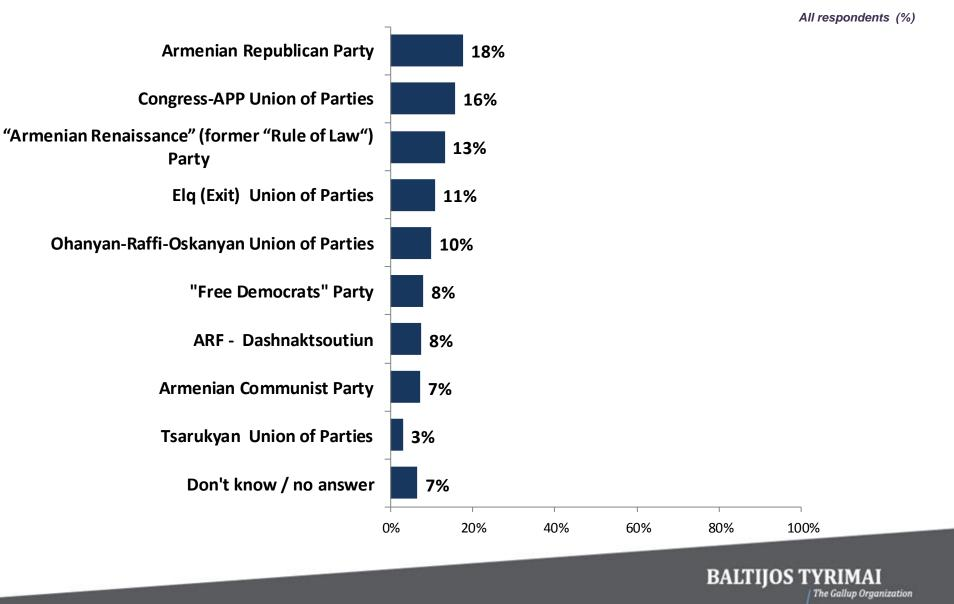
The Gallup Organization







### AND WHICH POLITICAL PARTIES WOULD YOU NEVER VOTE FOR?



15





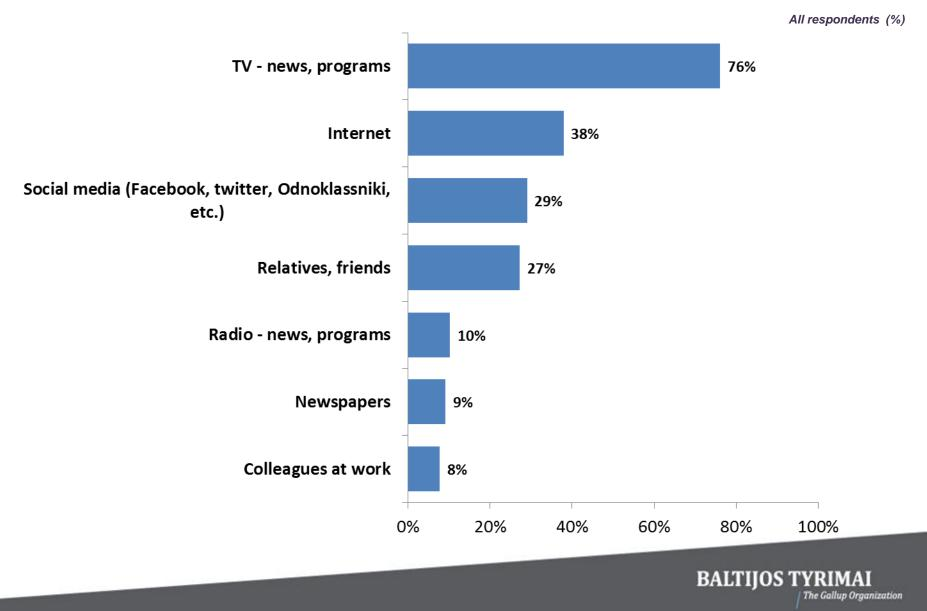


All respondents (%)

Favorable	Unfavorable	Have not	heard the name	Don't know	w / no answer	
Gagik Tcarukyan			73%		25%	
Karen Karapetyan			72%		25%	
Vigen Sargsyan		40%		44%	5%	
Serzh Sargsyan		39%		599	%	
Seiran Ohanyan		39%		57%	6	1%
Edmon Maruqyan	:	37%		46%	13%	
Robert Kocharyan	:	37%		62%		0%
Raffi Hovhannisyan	3	6%		62%		<b>1%</b>
Hrant Bagratyan	3	5%		61%		3%
Armen Rustamyan	3	5%		41%	18%	
Nikol Pashinyan	34	4%		63%		1%
Vardan Oskanyan	33	8%		59%	49	6
Artur Bagdasaryan	25%			71%		3%
Levon Ter-Petrosyan	21%			76%		<mark>1</mark> %



### WHICH OF THESE SOURCES DO YOU USE TO OBTAIN POLITICAL INFORMATION?







### SOCIAL DEMOGRAPHIC CHARACTERISTICS OF RESPONDENTS

